MTL4524 – MTL5524 SOLENOID/ALARM DRIVER

switch operated with override, IIC

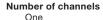
The MTLx524 enables an on/off device in a hazardous area to be controlled by a volt-free contact or logic signal in the safe area. It can drive loads such as solenoids, alarms, LEDs and other low power devices that are certified as intrinsically safe or are classified as nonenergy storing simple apparatus.

The MTL4524 allows a second safe-area switch or logic signal to be connected enabling the output to be disabled to permit, for example, a safety system to override a control signal.

The MTL5524 has its phase reversed by connecting a wire link between pins 8 and 9.

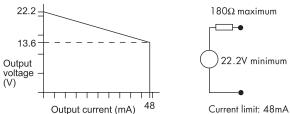
SPECIFICATION

See also common specification



- Location of load
 - Zone 0, IIC, T4–6 hazardous area if suitably certified Div.1, Group A, hazardous location

Minimum output voltage Equivalent output circuit



Hazardous-area output

Minimum output voltage: Maximum output voltage: Maximum off-state output voltage: Current limit: 13.6V at 48mA 24V from 180Ω 4V from 180Ω 48mA

Output ripple

< 0.5% of maximum output, peak-to-peak

Control input

- Suitable for switch contacts, an open collector transistor or logic drive
- 0 = input switch closed, transistor on or <1.4V applied
- 1 = input switch open, transistor off or >4.5V applied

Override input on MTL4524

- An open collector transistor or a switch connected across the terminals can be used to turn the output off whatever the state of the control input
- 0 = transistor on or switch closed

1 = transistor off or switch open

Control and override inputs on MTL4524

Control input	Override input	Output state
0	0	off
0	1	on
1	0	off
1	1	off

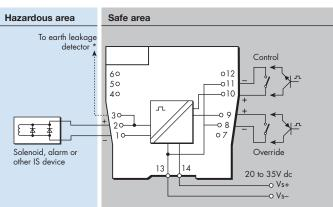
Crouse-Hinds

Measurement Technology Limited, Great Marlings, Butterfield, Luton Beds, LU2 8DL, UK. Tel: + 44 (0)1582 723633 Fax: + 44 (0)1582 422283

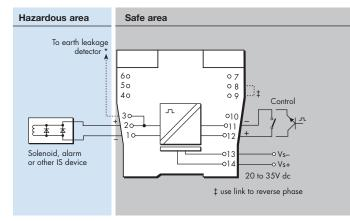
E-mail: mtlenquiry@eaton.com © 2015 MTL All Bights Beserved

All Rights Reserved Publication No.EPSx524 Rev5 280415 April 2015

MTL4524



MTL5524



Response time

Output within 10% of final value within 100ms * Signal plug HAZ1-3 is required for access to this function

signal plag i n 🖃 o lo roquilou i

LED indicators

Green: power indication Yellow: output status, on when output active

Maximum current consumption

100mA at 24V dc

Power dissipation within unit

1.3W with typical solenoid valve, output on

1.9W worst case

Safety description

 $U_o=25V$ $I_o=147mA$ $P_o=0.92W$ $U_m=253V$ rms or dc



SIL capable

These models have been assessed for use in IEC 61508 functional safety applications. See data on MTL web site and refer to the safety manual.

EUROPE (EMEA): +44 (0)1582 723633 mtlenguiry@eaton.com

THE AMERICAS: +1 800 835 7075 mtl-us-info@eaton.com

ASIA-PACIFIC: +65 6 645 9888 sales.mtlsing@eaton.com The given data is only intended as a product description and should not be regarded as a legal warranty of properties or guarantee. In the interest of further technical developments, we reserve the right to make design changes.