

technical datasheet

MA3145 (I & II Pole) Class II

Cost effective surge protection designed to cope with secondary currents as described in IEC 61312

- Space saving design, DIN rail mounting
- Full range of AC mains power applications
- Coordinated surge protection to IEC 61312; rated according to IEC 61643
- UL1449 3rd Edition, Type 4 Recognized Component, VZCA2 & VZCA8, File E315539
- 200kA Short Circuit Current Rating

The MA3100 Series offers cost effective, DIN rail mounted, surge protection for applications described by IEC 61312 The Class II range of surge arrestors fit in to the cascade philosophy along side Class I & Class III devices.

All modules are DIN rail mounted for ease of installation and have very small footprints therefore minimising the space required. Each device is simply connected in parallel with the power.



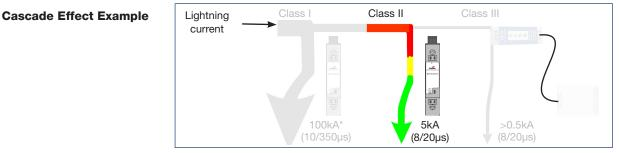
The Class II surge current arrester is designed to work as both a standalone device and in cascade coordination with MTL's Class I lightning arrester. A single width module withstands surge currents up to 40,000A with an 8/20µs waveform. Class II arresters are available in single width modules for maximum user flexibility, double width modules for all-mode protection on single phase systems and quad width modules for all-mode protection on three phase systems.

The Class II modules have remote monitoring capabilities as a standard feature. Voltage free, normally open, normally closed contacts can be used for a variety of monitoring tasks.

The MA3145 Class II surge current arrestor has a Short Circuit Current rating (SCCR) of 200kA which removes the need for external fusing and reduces installation cost.

Coordinated IEC 61643 Class I, Class II and Class III surge protection

The MA3100 range offers cost effective surge protection for applications described by IEC 61312, where the AC mains supply can carry a partial share of the lightning surge current. Class I surge protectors (rated according to IEC 61643) are designed to carry up to 50kA (10/350µs). Class II surge protectors are characterized by their ability to protect against 8/20µs impulses up to 40kA, possibly resulting from the operation of a class I device. Finally Class III devices are used to protect individual pieces of equipment. An excellent example of a class III device is the MA15.



^{*}Total over a 3 phase system

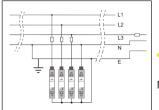
901-173 RevB 180512




www.mtl-inst.com

enquiry@mtl-inst.com

TN-C-S System



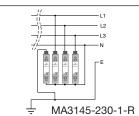




MA3145-230-1-R

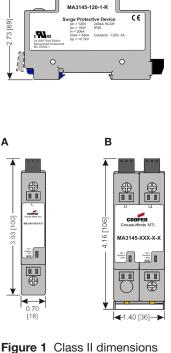
-

Variations for TT



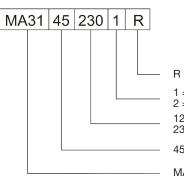
Class II Surge Protection Device

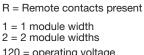
Technical data MA3145	120-1-R	230-1-R	120-2-R	230-2-R
Dimensions (see Fig. 1 for A and B)	A (1 pole)	A (1 pole)	B (2 pole)	B (2 pole)
IEC category/VDE requirement class:	II/C	II/C	II/C	II/C
Nominal voltage U _n :	120V AC	230V AC	120V AC	230V AC
Max. continuous operating voltage U _c :	150V AC	270V AC	150V AC	270V AC
Lightning test current limp (10/350µs)				
peak value/charge:	15kA	15kA	15kA	15kA
Q charge:	7.5As	7.5As	7.5As	7.5As
Leakage current to PE at Un:	≤0.3mA	≤0.3mA	≤0.3mA	≤0.3mA
Nominal discharge surge current I _n (8/20µs):	20kA	20kA	20kA	20kA
Max. discharge surge current I _{max} (8/20µs):	40kA	40kA	40kA	40kA
Protection level Up:	<1.2kV	<1.5kV	<1.2kV	<1.5kV
Residual voltage at 5kA:	570V	880V	570V	880V
Response time t _a :	≤25ns			
Max. required backup fuse:	N/R			
Short-circuit current rating (SCCR)	200kA AIC			
Remote indication contact:				
max. permited operating voltage Umax	125V AC/110V DC			
max. permited operating current I _{max} AC or DC	3A			
Temperature range:	-40°C to +80°C			
Protection type according to IEC 60 529/EN 60 529:	IP20			
Flammability class according to UL94:	VO			
Stripping length: Biconnect terminal blocks/ remote indicator contact:	14.5/7mm			
Torque: Biconnect term. blks./remote indicator contact:	4.5Nm/0.25Nm			
Weight (typ.):	(1 pole): 105g (2 pole): 210g			
Approvals: (6				
Test standards: UL1449 3rd Edition; IEC 61643-11:2011-03		C	HL us	



COOPER Crouse-Hinds MTL

To order Class II surge protection devices, specify -





120 = operating voltage 230 = operating voltage

45 = Product series

MA31 = (Product range name)

The given data is only intended as a product description and should not be regarded as a legal warranty of properties or guarantee. In the interest of further technical developments, we reserve the right to make design changes.



THE AMERICAS: +1 800 835 7075 csinfo@mtl-inst.com

ASIA-PACIFIC: +65 6 645 9888 sales.mtlsing@cooperindustries.com